# **Superior Thermal Conductivity Solutions**

### MTRAN (Micro Heat Transmitter)

MTRAN with micro technology is a flat and slim shaped heat pipe. It has many usages for every type of electronic devices also LED application especially for slim, small and flat type of devices such as CPU Cooler, Memory Cooler, LED LCD TV, LED Projector, and UMPC even more application.

It has high performance, excellent heat transmitter and also heat dissipation through its flat area.

MTRAN will make your product slim, lighter, fancy and distinguishable from others.

MTRAN is the ultimate cooling solution for your fascinating products.. MTRAN also meets all environmental requirement including RoHS.




- Micro Technology Applied
- Working Fluid : Acetone
- Thermal Performance up to 310W
- Ultra Slim & Flat Heat Pipe (1.2mm to 2.5mm)
- Light Weight & Great Uniformity
- Custom Size Available

## Application Fields

- CPU Cooler, GPU Cooler
- FBDIMM, UDIMM (Momory Module)
- LED Lighting System.
- Optical Communication Module
- Telecommunications Network Test Equipment
- Hi-power Module









# **Superior Thermal Conductivity Solutions**

### • General Information

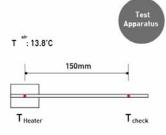
The state of the s	
ITEM	Description
Material of Container	Aluminum 1050
Wick Structure	Groove
Working Fluid	Acetone
Operating Inclination, $\Theta$	0 ~ 90°
Operating Temperature Criterion	-40 - 170 °C

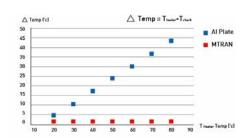
# • General Specification

	: :				
Part Name	Thickness	Width	Length	Heat Transfer Rate	Material
TMT-1220B Series	1.2 mm	20 mm	60 ~ 200 mm	5 ~ 18 W	
TMT-1223A Series	1.2 mm	23 mm	60 ~ 200 mm	5 ~ 18 W	
TMT-1630C Series	1.6 mm	30 mm	60 ~ 500 mm	11 ~ 50 W	Aluminum
TMT-2040A Series	2.0 mm	40 mm	60 ~ 500 mm	40 ~ 170 W	
TMT-2550A Series	2.5 mm	50 mm	60 ~ 500 mm	75 ~ 270 W	

## • Thermal Characteristic

Horizontal Mode Test Result Superior Thermal Conductivity Superior Thermal Uniformity



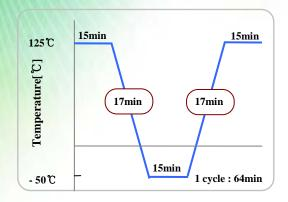




## **Superior Thermal Conductivity Solutions**

- Reliability Certification
- Thermal Cycle (1,500 Cycle Min(-50 $^{\circ}$ C) ~ Max(125 $^{\circ}$ C))

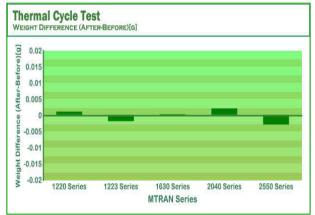
#### > Test Condition & Samples

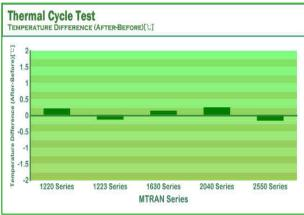


▷ Sample Used
 TMT-1220B Series
 TMT-1223A Series
 TMT-1630C Series
 TMT-2040A Series
 TMT-2550A Series

#### > Test Results

Check Item	MTRAN Thermal Cycle Test (-50 ℃~125 ℃) 1500 Cycle	
Weight	No Weight Loss	
Thermal Performance	No Performance Drop	
Surface Flatness	No Bulging Plane	





<Weight Difference (AFTER-BEFORE) [g]>

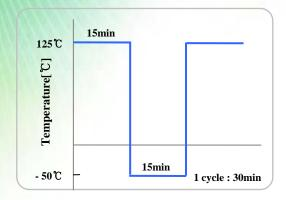
< Temperature Difference (AFTER-BEFORE) [℃] >



## **Superior Thermal Conductivity Solutions**

- Reliability Certification
- Thermal Shock (1,500 Cycle Min(-50 $^{\circ}$ C) ~ Max(125 $^{\circ}$ C))

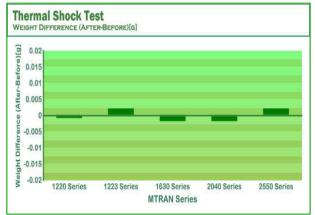
#### > Test Condition & Samples

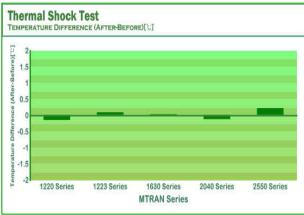


Sample Used
TMT-1220B Series
TMT-1223A Series
TMT-1630C Series
TMT-2040A Series
TMT-2550A Series

#### > Test Results

Check Item	MTRAN Thermal Shock Test (-50 ℃~125 ℃) 1500 Cycle	
Weight	No Weight Loss	
Thermal Performance	No Performance Drop	
Surface Flatness	No Bulging Plane	





<Weight Difference (AFTER-BEFORE) [g]>

< Temperature Difference (AFTER-BEFORE) [℃] >



# **☐** MTRAN

## **Superior Thermal Conductivity Solutions**

## • Reliability Certification

### High Temperature Test

#### > Test Process

- Measuring weight & ΔT of the samples before the test.
- Exposing the samples to the dry oven & oil bath. (@ 150°C, 1hr)
- Measuring weight &  $\Delta T$  of the samples after the test. And checking the surface state.

#### **▶** Test Condition & Samples

▷ Sample Used

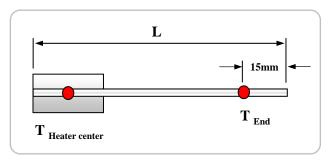
TMT-1220B125A (L:125mm)

TMT-1223A125A (L:125mm)

TMT-1630C200A (L:150mm)

TMT-2040A150A (L:150mm)

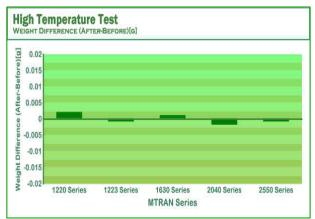
TMT-2550A150A (L:150mm)



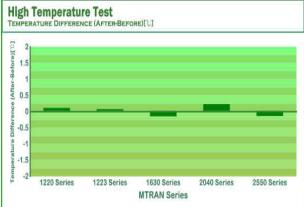
< △T Measurement Apparatus >

#### **▷** Test Results

Check Item	High Temperature Reliability Test (@ 150 $^\circ$ C)		
	Dry Oven	Oil Bath	
Weight	No Weight Loss	No Weight Loss	
Thermal Performance	No Performance Drop	No Performance Drop	
Surface Flatness	No Bulging Plane	No Bulging Plane	



<Weight Difference (AFTER-BEFORE) [g]>



< Temperature Difference (AFTER-BEFORE) [℃] >



# **☐** MTRAN

## **Superior Thermal Conductivity Solutions**

# • Reliability Certification

#### Vibration Test

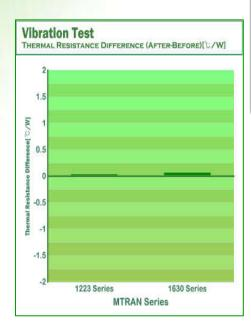
#### > Test Process

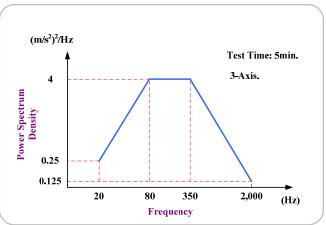
- Measuring thermal resistance of the samples before the vibration test.
- Exposing the samples to the vibration chamber. (20°C, 60m/s2, 20~2,000Hz, 3-Axis., 5min.)
- Measuring thermal resistance of the samples after vibration test.
- ※ 3-Axis. : Horizontal Mode (Left/Right, Front/Rear), Vertical Mode (Up/Down).

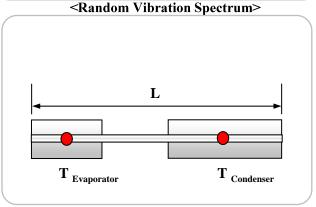
#### > Test Condition & Results

TMT-1223A125A (L:125mm)

TMT-1630C200A (L:150mm)







< Test Section Schematic >

Check Item	MTRAN Vibration TEST
Apearance	No Change
Thermal Performance	No Performance Drop
Surface Flatness	No Bulging Plane

